QUADRO PLANTER 06.076.M ZANO URBAN FURNITURE



OPTIONS

Construction:

- o carbon steel (s235Jr)
- stainless steel (Aisi 304)

Mounting method:

- free-standing
- to screw

DESCRIPTION

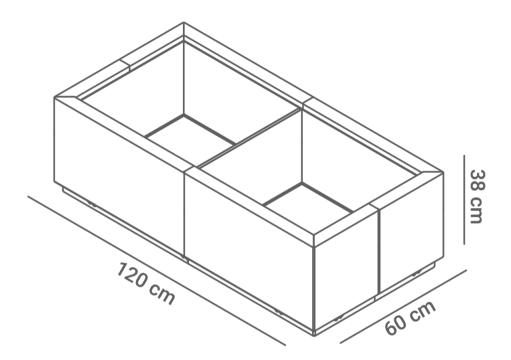
Quadro series flower pot with a width of 120 cm, ideally matched in length to the width of the 02.476.1 and 02.076.1 benches. Thanks to its modular design, the flower pot can be juxtaposed and combined into larger compositions with other elements of the Quadro series, such as benches, flower pots or baskets, creating coherent and aesthetic arrangements in urban space. The structure of the flower pot is made of steel. Choose from the following options: - carbon steel galvanized and powder coated in any RAL color indicated by the customer, - stainless steel, characterized by an elegant appearance and resistance to weather conditions.







QUADRO PLANTER 06.076.M ZANO URBAN FURNITURE



GENERAL TECHNICAL DATA

Dimensions:

- width: $47 \frac{1}{4}$ in - height: 15 in - depth: $23 \frac{1}{2}$ in

Weight:

- 121 lb

Materials:

- construction - stainless steel or carbon steel, galvanized and powder coated

ZANO



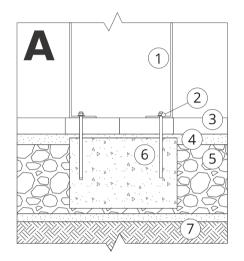
Product: Quadro planter
Catalog number: 06.076.M

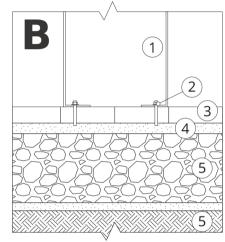
Twone Zacut Designer: Iwona Zaczek

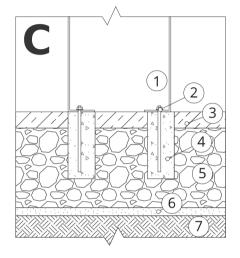
In accordance with the Polish Law on Copyright and Related Rights of 04.02.1994 (Official Journal of Laws No. 24, item 83, corrected: Journal of Laws No. 43, item 170) and in accordance with the EU copyright legislation including all EU directives and regulations on copyright, Zano Mirosław Zarotynski Company, reserves the copyright of drawings, descriptions, 3D models, renderings, graphics, content contained in offers, attachments to offers and all other documents. Its content is the intellectual property of ZANO Mirosław Zarotinski company. The use of author's ideas, solutions, copying, distribution of photos, graphics or fragments of graphics, descriptive texts, for profit, without the permission of the author - ZANO Mirosław Zarotynski company - is prohibited and constitutes a copyright infringement and is punishable.

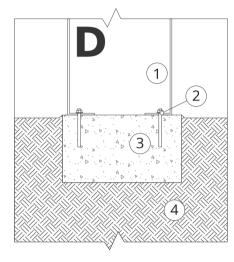
NOTE: The drawings do not reflect the actual dimensions of the foundation. These are only sample installation diagrams taking into account the type of anchoring and the material of the substrate to which to attach the furniture.

The size of the foundation depends on local foundation conditions.









INSTALLATION TO PAVING WITH FOUNDATION

Installation description

- 1. ZANO product
- 2. Quick-attachment / quickattachment or chemical anchor
- **3.** Stone paving / concrete paving / stone slabs / concrete slabs
- **4.** Sand ballast (approximately 2 4 cm)
- 5. Stone aggregate substructure
- **6.** Concrete foundation of C16/20 class (top surface of concrete 10 cm below paving surface)
- 7. Local land

MOUNTING TO PAVING

Installation description

- 1. ZANO product
- Quick-attachment / quickattachment or chemical anchor
- **3.** Stone paving / concrete paving / stone slabs / concrete slabs
- **4.** Sand ballast (approximately 2 4 cm)
- 5. Stone aggregate substructure
- 6. Local land

MOUNTING TO CONCRETE / ASPHALT

Installation description

- 1. ZANO product
- Quick-attachment / quickattachment or chemical anchor
- **3.** Fixed restrained surface, such as concrete or asphalt
- 4. Concrete foundation of C16/20 class (top surface of concrete 10 cm below paving surface)
- 5. Stone aggregate substructure
- Sand ballast (approximately 2 4 cm)
- 7. Local land

MOUNTING TO CONCRETE FOUNDATION

Installation description

- 1. ZANO product
- 2. Quick-attachment / quickattachment or chemical anchor
- 3. Concrete foundation of C16/20 class (top surface of concrete 10 cm below paying surface)
- 4. Local land