



## **OPTIONS**

#### **Construction:**

- o carbon steel (s235Jr)
- stainless steel (Aisi 304)

# Mounting method:

to screw

# Ashtray:

with an ashtray

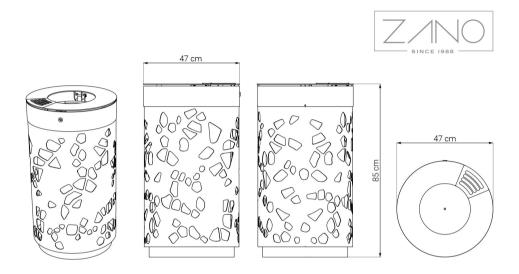
### Contribution:

- galvanized sheet insert
- insert from galvanized sheet painted

## **DESCRIPTION**

The Tubus basket with ashtray is a favored urban basket suitable for both outdoor and indoor settings. Model 03.053.10 features distinctive plant cell motif cutouts in either stainless steel or black options. Inside, the basket is outfitted with a powder-coated galvanized sheet liner. Per customer request, the liner can be finished in any RAL color.

TUBUS ASHTRAY BASKET 03.053.10 ZANO URBAN FURNITURE



## **GENERAL TECHNICAL DATA**

#### **Dimensions:**

- width: 18 <sup>1</sup>/<sub>2</sub> in - height: 33 <sup>1</sup>/<sub>2</sub> in - depth: 18 <sup>1</sup>/<sub>2</sub> in

### Capacity:

- capacity: 22 1/2 gal

### Materials:

- stainless steel or carbon steel
- insert made of powder-coated galvanized sheet metal

## ZANO



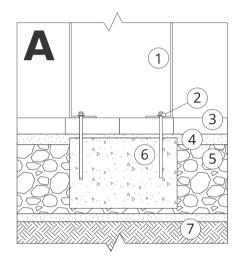
Product:

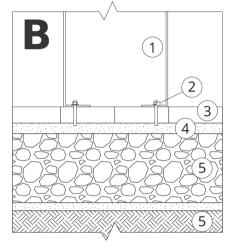
Tubus ashtray basket Catalog number: **03.053.10** Designer: Iwona Żaczek

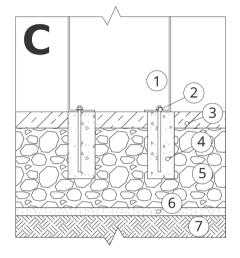
In accordance with the Polish Law on Copyright and Related Rights of 04.02.1994 (Official Journal of Laws No. 24, item 83, corrected: Journal of Laws No. 43, item 170) and in accordance with the EU copyright legislation including all EU directives and regulations on copyright, Zano Mirosław Zarotynski Company, reserves the copyright of drawings, descriptions, 3D models, renderings, graphics, content contained in offers, attachments to offers and all other documents. Its content is the intellectual property of ZANO Miroslaw Zarotinski company. The use of author's ideas, solutions, copying, distribution of photos, graphics or fragments of graphics, descriptive texts, for profit, without the permission of the author - ZANO Miroslaw Zarotynski company - is prohibited and constitutes a copyright infringement and is punishable.

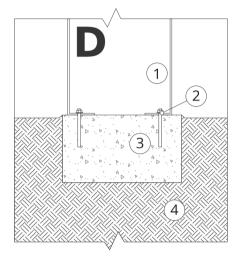
NOTE: The drawings do not reflect the actual dimensions of the foundation. These are only sample installation diagrams taking into account the type of anchoring and the material of the substrate to which to attach the furniture.

The size of the foundation depends on local foundation conditions.









# INSTALLATION TO PAVING WITH FOUNDATION

#### Installation description

- 1. ZANO product
- 2. Quick-attachment / quickattachment or chemical anchor
- **3.** Stone paving / concrete paving / stone slabs / concrete slabs
- **4.** Sand ballast (approximately 2 4 cm)
- 5. Stone aggregate substructure
- **6.** Concrete foundation of C16/20 class (top surface of concrete 10 cm below paving surface)
- 7. Local land

## **MOUNTING TO PAVING**

#### Installation description

- 1. ZANO product
- Quick-attachment / quickattachment or chemical anchor
- **3.** Stone paving / concrete paving / stone slabs / concrete slabs
- **4.** Sand ballast (approximately 2 4 cm)
- 5. Stone aggregate substructure
- 6. Local land

# MOUNTING TO CONCRETE / ASPHALT

#### Installation description

- 1. ZANO product
- Quick-attachment / quickattachment or chemical anchor
- **3.** Fixed restrained surface, such as concrete or asphalt
- 4. Concrete foundation of C16/20 class (top surface of concrete 10 cm below paving surface)
- 5. Stone aggregate substructure
- Sand ballast (approximately 2 4 cm)
- 7. Local land

# MOUNTING TO CONCRETE FOUNDATION

#### Installation description

- 1. ZANO product
- 2. Quick-attachment / quickattachment or chemical anchor
- 3. Concrete foundation of C16/20 class (top surface of concrete 10 cm below paying surface)
- 4. Local land