LUNA BENCH 02.430 ZANO URBAN FURNITURE





# **OPTIONS**

#### **Construction:**

- o carbon steel (s235Jr)
- stainless steel (Aisi 304)
- stainless steel (Aisi 316) 1.4401 (X5CrNiMo17-12-2)

## Seat:

- European coniferous wood
- hardwood of European origin
- o oiled exotic wood
- o premium exotic wood

# Mounting method:

to screw

## **DESCRIPTION**

The modular design of the Luna bench supports various configurations utilizing curved segments. The 02.430 variant, assembled from four primary pieces, forms a complete circle, enabling the integration of planters or trees to enhance shopping arcades aesthetically. This particular model is available in either stainless steel or black, with options to customize the color to any shade in the RAL palette.

LUNA BENCH 02.430 ZANO URBAN FURNITURE



# **GENERAL TECHNICAL DATA**

### **Dimensions:**

- overall height: 25 <sup>1</sup>/<sub>2</sub> in - seat height: 18 in - diameter: 82 <sup>3</sup>/<sub>4</sub> in

## Weight:

- 265 lb

### Materials:

- wood

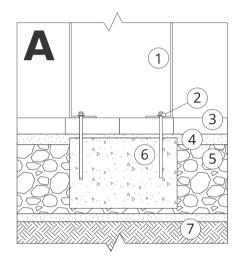
- stainless or carbon steel

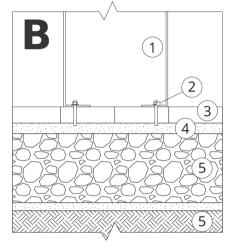
## ZANO

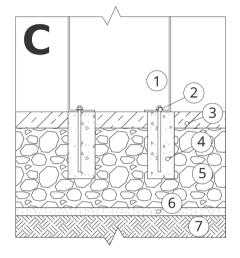
In accordance with the Polish Law on Copyright and Related Rights of 04.02.1994 (Official Journal of Laws No. 24, item 83, corrected: Journal of Laws No. 43, item 170) and in accordance with the EU copyright legislation including all EU directives and regulations on copyright, Zano Mirosław Zarotynski Company, reserves the copyright of drawings, descriptions, 3D models, renderings, graphics, content contained in offers, attachments to offers and all other documents. Its content is the intellectual property of ZANO Mirosław Zarotinski company. The use of author's ideas, solutions, copying, distribution of photos, graphics or fragments of graphics, descriptive texts, for profit, without the permission of the author - ZANO Mirosław Zarotynski company - is prohibited and constitutes a copyright infringement and is punishable.

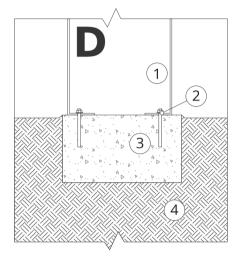
NOTE: The drawings do not reflect the actual dimensions of the foundation. These are only sample installation diagrams taking into account the type of anchoring and the material of the substrate to which to attach the furniture.

The size of the foundation depends on local foundation conditions.









# INSTALLATION TO PAVING WITH FOUNDATION

#### Installation description

- 1. ZANO product
- 2. Quick-attachment / quickattachment or chemical anchor
- **3.** Stone paving / concrete paving / stone slabs / concrete slabs
- **4.** Sand ballast (approximately 2 4 cm)
- 5. Stone aggregate substructure
- **6.** Concrete foundation of C16/20 class (top surface of concrete 10 cm below paving surface)
- 7. Local land

## **MOUNTING TO PAVING**

#### Installation description

- 1. ZANO product
- Quick-attachment / quickattachment or chemical anchor
- **3.** Stone paving / concrete paving / stone slabs / concrete slabs
- **4.** Sand ballast (approximately 2 4 cm)
- 5. Stone aggregate substructure
- 6. Local land

# MOUNTING TO CONCRETE / ASPHALT

#### Installation description

- 1. ZANO product
- Quick-attachment / quickattachment or chemical anchor
- **3.** Fixed restrained surface, such as concrete or asphalt
- 4. Concrete foundation of C16/20 class (top surface of concrete 10 cm below paving surface)
- 5. Stone aggregate substructure
- Sand ballast (approximately 2 4 cm)
- 7. Local land

# MOUNTING TO CONCRETE FOUNDATION

#### Installation description

- 1. ZANO product
- 2. Quick-attachment / quickattachment or chemical anchor
- 3. Concrete foundation of C16/20 class (top surface of concrete 10 cm below paying surface)
- 4. Local land