TUBUS ASHTRAY BASKET 03.053.11 ZANO URBAN FURNITURE





OPTIONS

Construction:

- carbon steel (s235Jr)
- stainless steel (Aisi 304)

Mounting method:

to screw

Ashtray:

with an ashtray

Contribution:

- o galvanized sheet insert
- insert from galvanized sheet painted

DESCRIPTION

Tubus Trash Bin. Model 03.053.11 features a canopy and an integrated ashtray. This model stands out with its unique design, drawing inspiration from natural plant cell patterns. The bin is constructed from steel, available in either stainless steel or carbon steel with a powder coat in any shade the customer desires from the RAL color chart. It includes a removable liner crafted from galvanized sheet metal, which can also be painted.


This receptacle is secured to the ground using anchor bolts.

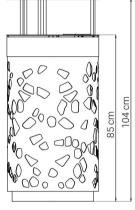
Tubus trash bins come in multiple design options. Tubus trash bins come in various styles. The Organic version features steel with patterned cut-outs, a second style includes steel tubes encircling the bin, and a third style incorporates wooden slats around the receptacle.

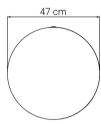
TUBUS ASHTRAY BASKET 03.053.11 ZANO URBAN FURNITURE











GENERAL TECHNICAL DATA

Dimensions:

- width: 18 ¹/₂ in - height: 41 in - depth: 18 ¹/₂ in

Capacity:

- capacity: 22 1/2 gal

Materials:

- stainless steel or carbon steel

- insert made of powder-coated galvanized sheet metal

ZANO



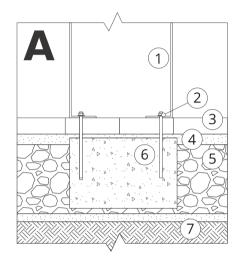
Product:

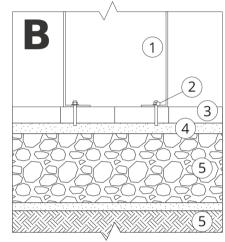
Tubus ashtray basket Catalog number: **03.053.11** Designer: Iwona Żaczek

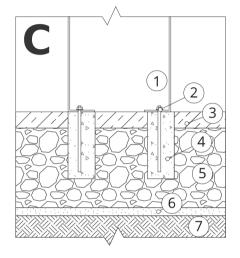
In accordance with the Polish Law on Copyright and Related Rights of 04.02.1994 (Official Journal of Laws No. 24, item 83, corrected: Journal of Laws No. 43, item 170) and in accordance with the EU copyright legislation including all EU directives and regulations on copyright, Zano Mirosław Zarotynski Company, reserves the copyright of drawings, descriptions, 3D models, renderings, graphics, content contained in offers, attachments to offers and all other documents. Its content is the intellectual property of ZANO Miroslaw Zarotinski company. The use of author's ideas, solutions, copying, distribution of photos, graphics or fragments of graphics, descriptive texts, for profit, without the permission of the author - ZANO Mirosław Zarotynski company - is prohibited and constitutes a copyright infringement and is punishable.

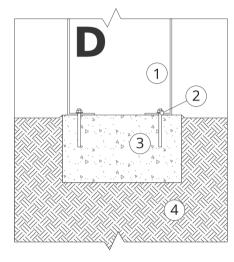
NOTE: The drawings do not reflect the actual dimensions of the foundation. These are only sample installation diagrams taking into account the type of anchoring and the material of the substrate to which to attach the furniture.

The size of the foundation depends on local foundation conditions.









INSTALLATION TO PAVING WITH FOUNDATION

Installation description

- 1. ZANO product
- 2. Quick-attachment / quickattachment or chemical anchor
- **3.** Stone paving / concrete paving / stone slabs / concrete slabs
- **4.** Sand ballast (approximately 2 4 cm)
- 5. Stone aggregate substructure
- **6.** Concrete foundation of C16/20 class (top surface of concrete 10 cm below paving surface)
- 7. Local land

MOUNTING TO PAVING

Installation description

- 1. ZANO product
- Quick-attachment / quickattachment or chemical anchor
- **3.** Stone paving / concrete paving / stone slabs / concrete slabs
- **4.** Sand ballast (approximately 2 4 cm)
- 5. Stone aggregate substructure
- 6. Local land

MOUNTING TO CONCRETE / ASPHALT

Installation description

- 1. ZANO product
- Quick-attachment / quickattachment or chemical anchor
- **3.** Fixed restrained surface, such as concrete or asphalt
- 4. Concrete foundation of C16/20 class (top surface of concrete 10 cm below paving surface)
- 5. Stone aggregate substructure
- Sand ballast (approximately 2 4 cm)
- 7. Local land

MOUNTING TO CONCRETE FOUNDATION

Installation description

- 1. ZANO product
- 2. Quick-attachment / quickattachment or chemical anchor
- 3. Concrete foundation of C16/20 class (top surface of concrete 10 cm below paying surface)
- 4. Local land