

# **OPTIONS**

#### **Construction:**

• carbon steel (s235Jr)

## Mounting method:

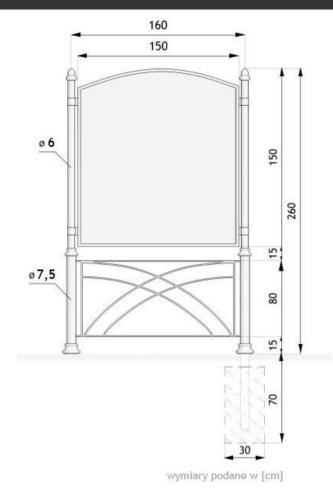
• to be grouted in

# DESCRIPTION

Sizeable info panel measuring 140x140cm, perfect for displaying announcements, maps, or other details like schedules. This board is constructed from galvanized steel sheet and is mounted between two steel pipe poles, capped with cast iron fittings. Moreover, the 08.064.1 model includes an extra crossbar, positioned at ground level, allowing it to align seamlessly with a fence.

## **INFORMATION BOARD ROCK 08.064.1**

## ZANO URBAN FURNITURE



## **GENERAL TECHNICAL DATA**

#### **Dimensions:**

- width: 67 in
- height from ground surface: 102 <sup>1</sup>/<sub>4</sub> in
- height with anchor section: 126 in

#### **Board surface:**

-140x140cm

#### Materials:

- iron castings
- steel pipes 60mm, 75mm

# ZANO



Product: Information board Rock Catalog number: **08.064.1** Designer: Tomasz Szpytma

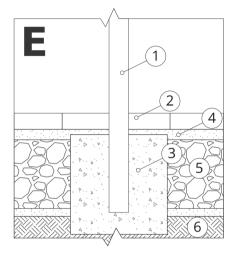
In accordance with the Polish Law on Copyright and Related Rights of 04.02.1994 (Offcial Journal of Laws No. 24, item 83, corrected: Journal of Laws No. 43, item 170) and in accordance with the EU copyright legislation including all EU directives and regulations on copyright , Zano Mirosław Zarotynski Company, reserves the copyright of drawings, descriptions, 3D models, renderings, graphics, content contained in offers, attachments to offers and all other documents. Its content is the intellectual property of ZANO Miroslaw Zarotinski company. The use of author's ideas, solutions, copying, distribution of photos, graphics or fragments of graphics, descriptive texts, for profit, without the permission of the author - ZANO Miroslaw Zarotynski company - is prohibited and constitutes a copyright infringement and is punishable.

# MOUNTING DIAGRAMS (E, F, G) FOR MOUNTING TO THE FOUNDATION

NOTE: The drawings do not reflect the actual dimensions of the foundation. These are only sample installation diagrams taking into account the type of anchoring and the material of the substrate to which to attach the furniture.

G

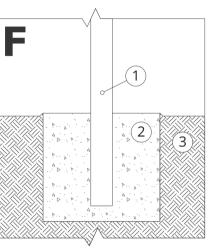
The size of the foundation depends on local foundation conditions.



# INSTALLATION TO PAVING WITH FOUNDATION

## Installation description

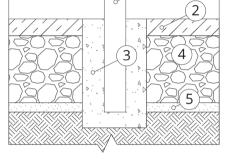
- 1. ZANO product
- 2. Stone paving / concrete paving / stone slabs / concrete slabs
- 3. Sand ballast (approximately 2 4 cm)
- 4. Concrete foundation of C16/20 class (top surface of concrete 10 cm below paving surface)
- 5. Local land



## MOUNTING TO CONCRETE FOUNDATION

## Installation description

- 1. ZANO product
- 2. Concrete foundation of C16/20 class (top surface of concrete 10 cm below paving surface)
- 3. Local land



# MOUNTING TO CONCRETE FOUNDATION

## Installation description

- 1. ZANO product
- 2. Fixed restrained surface, such as concrete or asphalt
- **3.** Concrete foundation of C16/20 class (top surface of concrete 10 cm below paving surface)
- 4. Stone aggregate substructure
- 5. Sand ballast (approximately 2 4 cm)
- 6. Local land