FANCY BICYCLE STAND 05.054.1 ZANO URBAN FURNITURE



## **OPTIONS**

#### **Construction:**

o carbon steel (s235Jr)

## Mounting method:

to be grouted in

## **DESCRIPTION**

One version of the traditional inverted U-shaped bike rack, which is the most favored model, allows bikes to be secured in various ways (either by the wheel or the frame). Crafted in a vintage style, this model stands out with its elaborately detailed finish that echoes the historic architecture found in numerous Polish cities. The classic design of the rack makes it especially fitting for parks, historic downtown areas, pathways, or marketplaces. The featured Fancy stand is constructed from black steel, with options to customize the color of the entire framework using any shade from the RAL color chart.

FANCY BICYCLE STAND 05.054.1 ZANO URBAN FURNITURE

## **GENERAL TECHNICAL DATA**

#### **Dimensions:**

- length: 43 3/4 in
- height from ground surface: 39 1/4 in
- height with anchor section: 55 in

#### Materials:

- steel profiles
- steel bars

## ZANO

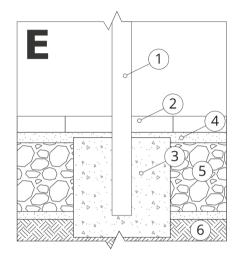


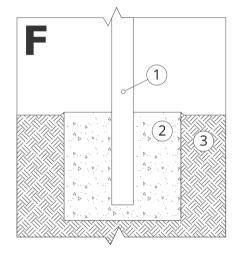
Product:
Fancy bicycle stand
Catalog number: 05.054.1
Designer: Tomasz Szpytma

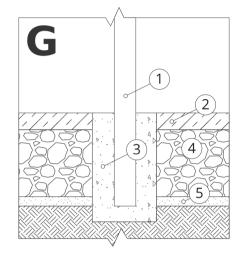
In accordance with the Polish Law on Copyright and Related Rights of 04.02.1994 (Official Journal of Laws No. 24, item 83, corrected: Journal of Laws No. 43, item 170) and in accordance with the EU copyright legislation including all EU directives and regulations on copyright, Zano Mirosław Zarotynski Company, reserves the copyright of drawings, descriptions, 3D models, renderings, graphics, content contained in offers, attachments to offers and all other documents. Its content is the intellectual property of ZANO Mirosław Zarotinski company. The use of author's ideas, solutions, copying, distribution of photos, graphics or fragments of graphics, descriptive texts, for profit, without the permission of the author - ZANO Mirosław Zarotynski company - is prohibited and constitutes a copyright infringement and is punishable.

NOTE: The drawings do not reflect the actual dimensions of the foundation. These are only sample installation diagrams taking into account the type of anchoring and the material of the substrate to which to attach the furniture.

The size of the foundation depends on local foundation conditions.







# INSTALLATION TO PAVING WITH FOUNDATION

### Installation description

- 1. ZANO product
- 2. Stone paving / concrete paving / stone slabs / concrete slabs
- 3. Sand ballast (approximately 2 4 cm)
- Concrete foundation of C16/20 class (top surface of concrete 10 cm below paving surface)
- 5. Local land

# MOUNTING TO CONCRETE FOUNDATION

### Installation description

- 1. ZANO product
- Concrete foundation of C16/20 class (top surface of concrete 10 cm below paving surface)
- 3. Local land

# MOUNTING TO CONCRETE FOUNDATION

#### Installation description

- 1. ZANO product
- **2.** Fixed restrained surface, such as concrete or asphalt
- 3. Concrete foundation of C16/20 class (top surface of concrete 10 cm below paving surface)
- 4. Stone aggregate substructure
- Sand ballast (approximately 2 4 cm)
- 6. Local land