



## **OPTIONS**

### **Construction:**

- carbon steel (s235Jr)
- stainless steel (Aisi 304)

### Seat and backrest:

- European coniferous wood
- hardwood of European origin
- oiled exotic wood
- premium exotic wood

### Mounting method:

to screw

### DESCRIPTION

The Amicus urban armchair exemplifies the fusion of top features from the <u>Amicus urban furniture collection</u>. Its unique design makes the Amicus perfect for settings ranging from city squares and plazas to the natural environments of parks and gardens. The inventive concept behind the <u>Amicus</u> series allows for pairing an armchair <u>with a table from the Amicus line</u>, offering the chance to craft fashionable seating areas in various color options.

The framework is constructed from steel profiles. The armchair comes in a choice of stainless steel or black galvanized steel, which can be painted in any shade from the <u>RAL color chart.</u> The seating surface is crafted from locally sourced or exotic wood.

### **GENERAL TECHNICAL DATA**

### **Dimensions:**

### - width: 23 1/2 in

- overall height: 34 1/4 in

Weight:

- 95 lb

## ZANO

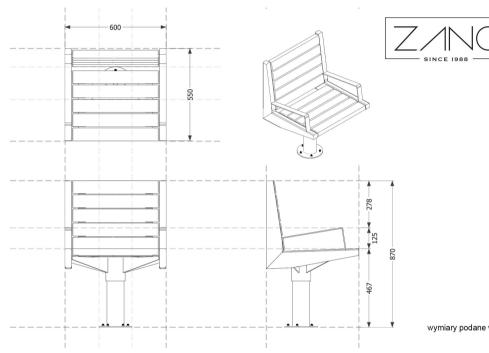


Product: Amicus swivel armchair Catalog number: 02.633 Designer: Filip Babiarz

In accordance with the Polish Law on Copyright and Related Rights of 04.02.1994 (Offcial Journal of Laws No. 24, item 83, corrected: Journal of Laws No. 43, item 170) and in accordance with the EU copyright legislation including all EU directives and regulations on copyright, Zano Mirosław Zarotynski Company, reserves the copyright of drawings, descriptions, 3D models, renderings, graphics, content contained in offers, attachments to offers and all other documents. Its content is the intellectual property of ZANO Miroslaw Zarotinski company. The use of author's ideas, solutions, copying, distribution of photos, graphics or fragments of graphics, descriptive texts, for profit, without the permission of the author - ZANO Mirosław Zarotynski company - is prohibited and constitutes a copyright infringement and is punishable.

wymiary podane w mm

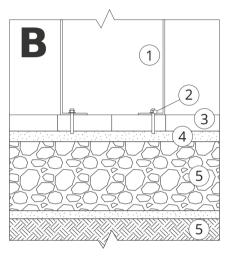
# 2/3

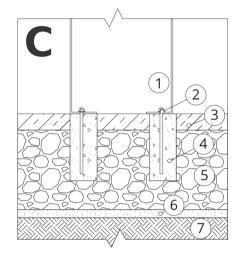


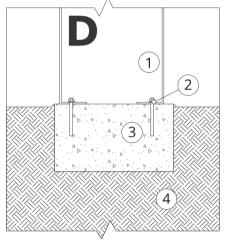
NOTE: The drawings do not reflect the actual dimensions of the foundation. These are only sample installation diagrams taking into account the type of anchoring and the material of the substrate to which to attach the furniture.

The size of the foundation depends on local foundation conditions.









# INSTALLATION TO PAVING WITH FOUNDATION

### Installation description

- 1. ZANO product
- 2. Quick-attachment / quickattachment or chemical anchor
- 3. Stone paving / concrete paving / stone slabs / concrete slabs
- 4. Sand ballast (approximately 2 4 cm)
- **5.** Stone aggregate substructure
- 6. Concrete foundation of C16/20 class (top surface of concrete 10 cm below paving surface)
- 7. Local land

# **MOUNTING TO PAVING**

### Installation description

- 1. ZANO product
- 2. Quick-attachment / quickattachment or chemical anchor
- 3. Stone paving / concrete paving / stone slabs / concrete slabs
- Sand ballast (approximately 2 4 cm)
- 5. Stone aggregate substructure
- 6. Local land

# MOUNTING TO CONCRETE / ASPHALT

### Installation description

- 1. ZANO product
- 2. Quick-attachment / quickattachment or chemical anchor
- **3.** Fixed restrained surface, such as concrete or asphalt
- Concrete foundation of C16/20 class (top surface of concrete 10 cm below paving surface)
- 5. Stone aggregate substructure
- 6. Sand ballast (approximately 2 4 cm)
- 7. Local land

# MOUNTING TO CONCRETE FOUNDATION

### Installation description

### 1. ZANO product

- 2. Quick-attachment / quickattachment or chemical anchor
- **3.** Concrete foundation of C16/20 class (top surface of concrete 10 cm below paving surface)
- 4. Local land