PLURIS BENCH 02.205 ZANO URBAN FURNITURE







### **OPTIONS**

#### **Construction:**

- o carbon steel (s235Jr)
- stainless steel (Aisi 304)

## Seat and backrest:

- European coniferous wood
- hardwood of European origin
- oiled exotic wood
- o premium exotic wood


# Mounting method:


to screw

# **DESCRIPTION**

Bench Pluris 02.205 - The contemporary design of this bench fits seamlessly into any setting. It stands out in locations like museums, shopping centers, or modern botanical gardens. The Bench Pluris 02.205 can be crafted from either polished stainless steel or "black" steel coated in any RAL color, looking stunning in both styles. Its dual-sided structure offers versatile use in any public area.

PLURIS BENCH 02.205 ZANO URBAN FURNITURE





# **GENERAL TECHNICAL DATA**

#### **Dimensions:**

- width:  $45 \frac{1}{4}$  in - length:  $77 \frac{1}{4}$  in - height:  $35 \frac{1}{2}$  in

#### Weight:

- 198 lb

#### Materials:

- wood

- steel profiles 80x40

### ZANO

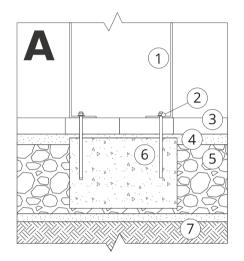


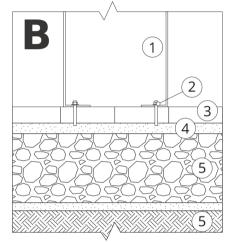
Product: Pluris bench Catalog number: **02.205** Designer: Mateusz Wełmiński

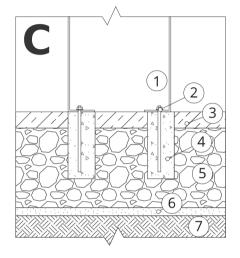
In accordance with the Polish Law on Copyright and Related Rights of 04.02.1994 (Official Journal of Laws No. 24, item 83, corrected: Journal of Laws No. 43, item 170) and in accordance with the EU copyright legislation including all EU directives and regulations on copyright, Zano Mirosław Zarotynski Company, reserves the copyright of drawings, descriptions, 3D models, renderings, graphics, content contained in offers, attachments to offers and all other documents. Its content is the intellectual property of ZANO Mirosław Zarotinski company. The use of author's ideas, solutions, copying, distribution of photos, graphics or fragments of graphics, descriptive texts, for profit, without the permission of the author - ZANO Mirosław Zarotynski company - is prohibited and constitutes a copyright infringement and is punishable.

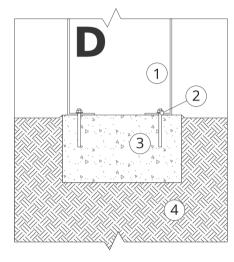
NOTE: The drawings do not reflect the actual dimensions of the foundation. These are only sample installation diagrams taking into account the type of anchoring and the material of the substrate to which to attach the furniture.

The size of the foundation depends on local foundation conditions.









# INSTALLATION TO PAVING WITH FOUNDATION

#### Installation description

- 1. ZANO product
- 2. Quick-attachment / quickattachment or chemical anchor
- **3.** Stone paving / concrete paving / stone slabs / concrete slabs
- **4.** Sand ballast (approximately 2 4 cm)
- 5. Stone aggregate substructure
- **6.** Concrete foundation of C16/20 class (top surface of concrete 10 cm below paving surface)
- 7. Local land

### **MOUNTING TO PAVING**

#### Installation description

- 1. ZANO product
- Quick-attachment / quickattachment or chemical anchor
- **3.** Stone paving / concrete paving / stone slabs / concrete slabs
- **4.** Sand ballast (approximately 2 4 cm)
- 5. Stone aggregate substructure
- 6. Local land

# MOUNTING TO CONCRETE / ASPHALT

#### Installation description

- 1. ZANO product
- Quick-attachment / quickattachment or chemical anchor
- **3.** Fixed restrained surface, such as concrete or asphalt
- 4. Concrete foundation of C16/20 class (top surface of concrete 10 cm below paving surface)
- 5. Stone aggregate substructure
- Sand ballast (approximately 2 4 cm)
- 7. Local land

# MOUNTING TO CONCRETE FOUNDATION

#### Installation description

- 1. ZANO product
- 2. Quick-attachment / quickattachment or chemical anchor
- 3. Concrete foundation of C16/20 class (top surface of concrete 10 cm below paying surface)
- 4. Local land