VIENNA BENCH 02.072 ZANO URBAN FURNITURE









OPTIONS

Construction:

cast iron

Seat and backrest:

- European coniferous wood
- hardwood of European origin
- o oiled exotic wood
- o premium exotic wood

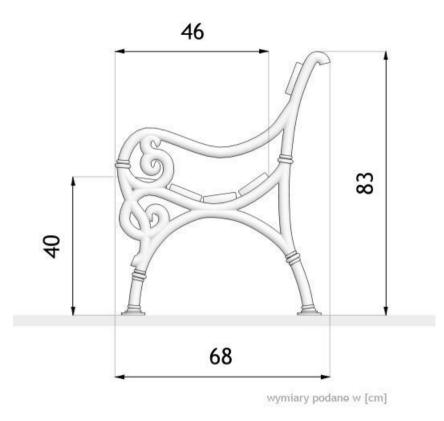
Mounting method:


to screw

DESCRIPTION

The Vienna Bench is a sophisticated cast iron piece of urban furniture. Its design draws inspiration from vintage city architecture, showcasing a rich array of decorations and a classy silhouette. This bench is ideally suited for verdant urban areas like parks, squares, boulevards, or gardens. Its ornamental frame, crafted from cast iron, turns the bench into a focal point of any location where it's placed. The seating surface of the Vienna bench consists of four sturdy planks, ensuring comfort and durability. Upon request, it can be constructed from pine, spruce, or exotic wood.

VIENNA BENCH 02.072 ZANO URBAN FURNITURE





GENERAL TECHNICAL DATA

Dimensions:

- width: $26^{3}/_{4}$ in - length: $76^{1}/_{2}$ in - height: $32^{3}/_{4}$ in

Weight:

- 132 lb

Materials:

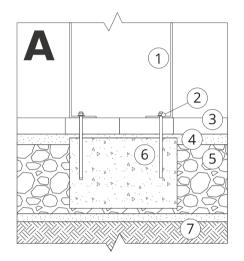
- chemically cured paint
- iron castings
- softwood

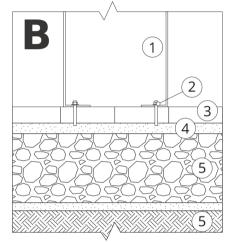
ZANO

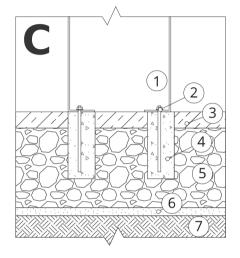
In accordance with the Polish Law on Copyright and Related Rights of 04.02.1994 (Official Journal of Laws No. 24, item 83, corrected: Journal of Laws No. 43, item 170) and in accordance with the EU copyright legislation including all EU directives and regulations on copyright, Zano Mirosław Zarotynski Company, reserves the copyright of drawings, descriptions, 3D models, renderings, graphics, content contained in offers, attachments to offers and all other documents. Its content is the intellectual property of ZANO Mirosław Zarotinski company. The use of author's ideas, solutions, copying, distribution of photos, graphics or fragments of graphics, descriptive texts, for profit, without the permission of the author - ZANO Mirosław Zarotynski company - is prohibited and constitutes a copyright infringement and is punishable.

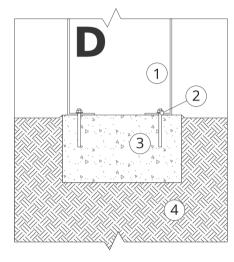
NOTE: The drawings do not reflect the actual dimensions of the foundation. These are only sample installation diagrams taking into account the type of anchoring and the material of the substrate to which to attach the furniture.

The size of the foundation depends on local foundation conditions.









INSTALLATION TO PAVING WITH FOUNDATION

Installation description

- 1. ZANO product
- 2. Quick-attachment / quickattachment or chemical anchor
- **3.** Stone paving / concrete paving / stone slabs / concrete slabs
- **4.** Sand ballast (approximately 2 4 cm)
- 5. Stone aggregate substructure
- **6.** Concrete foundation of C16/20 class (top surface of concrete 10 cm below paving surface)
- 7. Local land

MOUNTING TO PAVING

Installation description

- 1. ZANO product
- Quick-attachment / quickattachment or chemical anchor
- **3.** Stone paving / concrete paving / stone slabs / concrete slabs
- **4.** Sand ballast (approximately 2 4 cm)
- 5. Stone aggregate substructure
- 6. Local land

MOUNTING TO CONCRETE / ASPHALT

Installation description

- 1. ZANO product
- Quick-attachment / quickattachment or chemical anchor
- **3.** Fixed restrained surface, such as concrete or asphalt
- 4. Concrete foundation of C16/20 class (top surface of concrete 10 cm below paving surface)
- 5. Stone aggregate substructure
- Sand ballast (approximately 2 4 cm)
- 7. Local land

MOUNTING TO CONCRETE FOUNDATION

Installation description

- 1. ZANO product
- 2. Quick-attachment / quickattachment or chemical anchor
- 3. Concrete foundation of C16/20 class (top surface of concrete 10 cm below paying surface)
- 4. Local land