TUBUS BASKET 03.053.3 ZANO URBAN FURNITURE





OPTIONS

Construction:

- o carbon steel (s235Jr)
- o stainless steel (Aisi 304)

Mounting method:

to screw

Contribution:

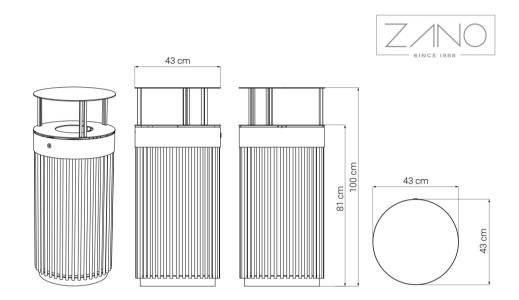
- galvanized sheet insert
- insert from galvanized sheet painted

DESCRIPTION

Tubus Trash Bin 03.053.3 This model stands out with its steel bar enclosures surrounding the trash receptacle. The bin includes a protective hood over the disposal opening. Available model variations include options with both a hood and ashtray, a plain version without a hood, and a version featuring an ashtray.

The trash bin's framework is crafted from stainless steel. Alternatively, it can be constructed from carbon steel, galvanized, and painted in any RAL color selected by the customer. The bin features a detachable inner liner made from galvanized sheet metal.

TUBUS BASKET 03.053.3 ZANO URBAN FURNITURE



GENERAL TECHNICAL DATA

Dimensions:

width: 17 in
 height: 39 ¹/₄ in
 depth: 17 in

Weight:

- 130 lb

Capacity:

- capacity: 16 3/4 gal

Materials:

- galvanized sheet insert
- stainless steel or carbon steel

ZANO



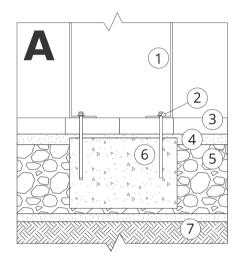
Product: Tubus basket
Catalog number: 03.053.3

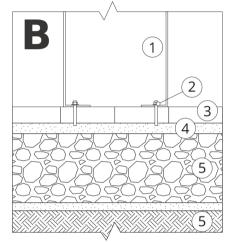
Twome Zacust Designer: Iwona Zaczek

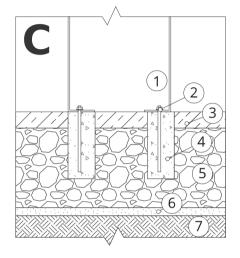
In accordance with the Polish Law on Copyright and Related Rights of 04.02.1994 (Official Journal of Laws No. 24, item 83, corrected: Journal of Laws No. 43, item 170) and in accordance with the EU copyright legislation including all EU directives and regulations on copyright, Zano Mirosław Zarotynski Company, reserves the copyright of drawings, descriptions, 3D models, renderings, graphics, content contained in offers, attachments to offers and all other documents. Its content is the intellectual property of ZANO Mirosław Zarotinski company. The use of author's ideas, solutions, copying, distribution of photos, graphics or fragments of graphics, descriptive texts, for profit, without the permission of the author - ZANO Mirosław Zarotynski company - is prohibited and constitutes a copyright infringement and is punishable.

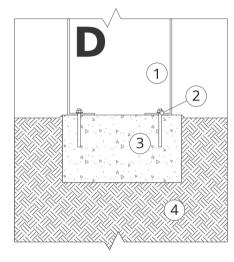
NOTE: The drawings do not reflect the actual dimensions of the foundation. These are only sample installation diagrams taking into account the type of anchoring and the material of the substrate to which to attach the furniture.

The size of the foundation depends on local foundation conditions.









INSTALLATION TO PAVING WITH FOUNDATION

Installation description

- 1. ZANO product
- 2. Quick-attachment / quickattachment or chemical anchor
- **3.** Stone paving / concrete paving / stone slabs / concrete slabs
- **4.** Sand ballast (approximately 2 4 cm)
- 5. Stone aggregate substructure
- **6.** Concrete foundation of C16/20 class (top surface of concrete 10 cm below paving surface)
- 7. Local land

MOUNTING TO PAVING

Installation description

- 1. ZANO product
- Quick-attachment / quickattachment or chemical anchor
- **3.** Stone paving / concrete paving / stone slabs / concrete slabs
- **4.** Sand ballast (approximately 2 4 cm)
- 5. Stone aggregate substructure
- 6. Local land

MOUNTING TO CONCRETE / ASPHALT

Installation description

- 1. ZANO product
- Quick-attachment / quickattachment or chemical anchor
- **3.** Fixed restrained surface, such as concrete or asphalt
- 4. Concrete foundation of C16/20 class (top surface of concrete 10 cm below paving surface)
- 5. Stone aggregate substructure
- Sand ballast (approximately 2 4 cm)
- 7. Local land

MOUNTING TO CONCRETE FOUNDATION

Installation description

- 1. ZANO product
- 2. Quick-attachment / quickattachment or chemical anchor
- 3. Concrete foundation of C16/20 class (top surface of concrete 10 cm below paying surface)
- 4. Local land