PIKA POST 01.051 ZANO URBAN FURNITURE



## **OPTIONS**

#### **Construction:**

carbon steel (s235Jr)

## Mounting method:

to be grouted in

#### Ears for chain attachment:

- o no
- attachment of 1 chain (both sides)
- attachment of 1 chain (end)
- attachment of 2 chains (both sides)
- attachment of 2 chains (final)

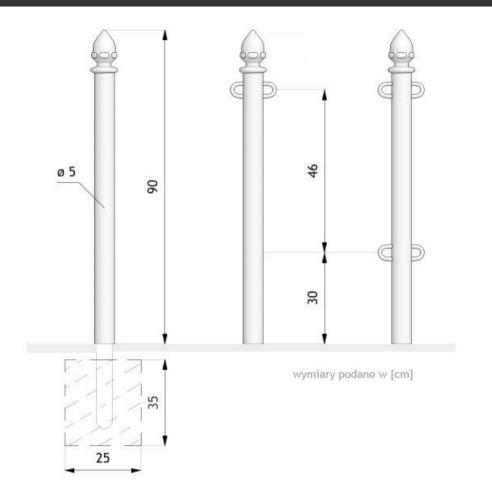
### Fence mounts:

- one-sided
- double-sided
- o no

## **DESCRIPTION**

Model 01.051 is a traditional black steel post featuring a vintage design. This post is perfect for setting up in historic city quarters. Model 01.051 stands 90 cm tall and is installed with a concrete base. It is available in three primary styles: a standalone post, a post with dual chain holders, or a post with four chain holders, the latter of which can function as a fencing post. This model is constructed from steel tubing that measures 50 millimeters in diameter and is finished with a cast iron look that adds a touch of old-world charm. The 01.051 post can be painted in any color from the RAL palette.

PIKA POST 01.051 ZANO URBAN FURNITURE



## **GENERAL TECHNICAL DATA**

#### **Dimensions:**

- height from ground surface:  $35 \frac{1}{2}$  in
- height with anchor section: 51 1/4 in

## Weight:

- 18 lb

# Materials:

- cast iron
- steel tube: 50 mm

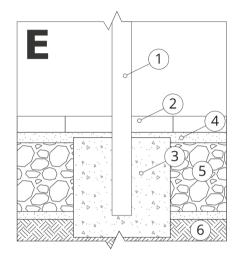
## ZANO

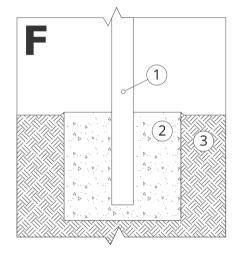


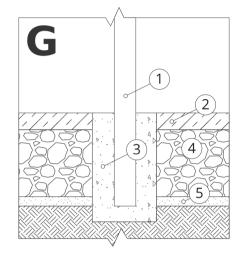
In accordance with the Polish Law on Copyright and Related Rights of 04.02.1994 (Offcial Journal of Laws No. 24, item 83, corrected: Journal of Laws No. 43, item 170) and in accordance with the EU copyright legislation including all EU directives and regulations on copyright, Zano Mirosław Zarotynski Company, reserves the copyright of drawings, descriptions, 3D models, renderings, graphics, content contained in offers, attachments to offers and all other documents. Its content is the intellectual property of ZANO Mirosław Zarotinski company. The use of author's ideas, solutions, copying, distribution of photos, graphics or fragments of graphics, descriptive texts, for profit, without the permission of the author - ZANO Mirosław Zarotynski company - is prohibited and constitutes a copyright infringement and is punishable.

NOTE: The drawings do not reflect the actual dimensions of the foundation. These are only sample installation diagrams taking into account the type of anchoring and the material of the substrate to which to attach the furniture.

The size of the foundation depends on local foundation conditions.







# INSTALLATION TO PAVING WITH FOUNDATION

### Installation description

- 1. ZANO product
- 2. Stone paving / concrete paving / stone slabs / concrete slabs
- 3. Sand ballast (approximately 2 4 cm)
- Concrete foundation of C16/20 class (top surface of concrete 10 cm below paving surface)
- 5. Local land

# MOUNTING TO CONCRETE FOUNDATION

### Installation description

- 1. ZANO product
- Concrete foundation of C16/20 class (top surface of concrete 10 cm below paving surface)
- 3. Local land

# MOUNTING TO CONCRETE FOUNDATION

#### Installation description

- 1. ZANO product
- **2.** Fixed restrained surface, such as concrete or asphalt
- 3. Concrete foundation of C16/20 class (top surface of concrete 10 cm below paving surface)
- 4. Stone aggregate substructure
- Sand ballast (approximately 2 4 cm)
- 6. Local land