ORIGAMI BENCH 02.460.2 ZANO URBAN FURNITURE



## **OPTIONS**

#### Construction:

- o carbon steel (s235Jr)
- stainless steel (Aisi 304)

### Seat:


- European coniferous wood
- hardwood of European origin
- oiled exotic wood
- o premium exotic wood

## Mounting method:

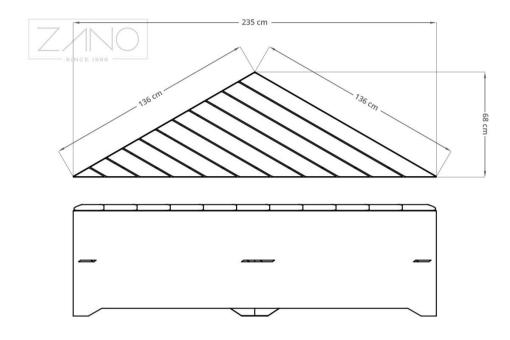
• to screw

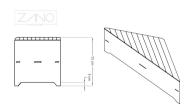
## **DESCRIPTION**

Model 02.460.2 is a contemporary urban bench designed for modular integration with other items from the Origami line. When combined with benches 02.460.1, 02.460.3, it creates a three-level amphitheater as its central feature.



ORIGAMI BENCH 02.460.2 ZANO URBAN FURNITURE





### **GENERAL TECHNICAL DATA**

#### **Dimensions:**

- height: 28 <sup>1</sup>/<sub>4</sub> in - depth: 26 <sup>3</sup>/<sub>4</sub> in

- length of the longer side:  $92^{1}/_{2}$  in - length of the shorter side:  $53^{1}/_{2}$  in

## Weight:

- 249 lb

#### Materials:

- carbon steel and stainless steel

- wood: spruce or exotic wood

- spruce wood: <u>lacquer colors</u>

- exotic wood: natural colors

### ZANO

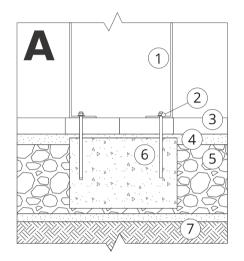


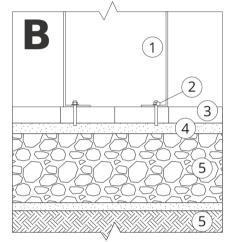
Product: Origami Bench
Catalog number: **02.460.2**Designer: Filip Babiarz

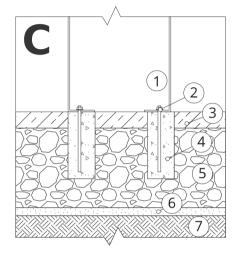
In accordance with the Polish Law on Copyright and Related Rights of 04.02.1994 (Official Journal of Laws No. 24, item 83, corrected: Journal of Laws No. 43, item 170) and in accordance with the EU copyright legislation including all EU directives and regulations on copyright, Zano Mirosław Zarotynski Company, reserves the copyright of drawings, descriptions, 3D models, renderings, graphics, content contained in offers, attachments to offers and all other documents. Its content is the intellectual property of ZANO Miroslaw Zarotinski company. The use of author's ideas, solutions, copying, distribution of photos, graphics or fragments of graphics, descriptive texts, for profit, without the permission of the author - ZANO Mirosław Zarotynski company - is prohibited and constitutes a copyright infringement and is punishable.

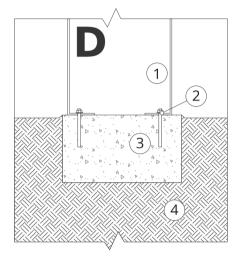
NOTE: The drawings do not reflect the actual dimensions of the foundation. These are only sample installation diagrams taking into account the type of anchoring and the material of the substrate to which to attach the furniture.

The size of the foundation depends on local foundation conditions.









# INSTALLATION TO PAVING WITH FOUNDATION

#### Installation description

- 1. ZANO product
- 2. Quick-attachment / quickattachment or chemical anchor
- **3.** Stone paving / concrete paving / stone slabs / concrete slabs
- **4.** Sand ballast (approximately 2 4 cm)
- 5. Stone aggregate substructure
- **6.** Concrete foundation of C16/20 class (top surface of concrete 10 cm below paving surface)
- 7. Local land

### **MOUNTING TO PAVING**

#### Installation description

- 1. ZANO product
- Quick-attachment / quickattachment or chemical anchor
- **3.** Stone paving / concrete paving / stone slabs / concrete slabs
- **4.** Sand ballast (approximately 2 4 cm)
- 5. Stone aggregate substructure
- 6. Local land

# MOUNTING TO CONCRETE / ASPHALT

#### Installation description

- 1. ZANO product
- Quick-attachment / quickattachment or chemical anchor
- **3.** Fixed restrained surface, such as concrete or asphalt
- 4. Concrete foundation of C16/20 class (top surface of concrete 10 cm below paving surface)
- 5. Stone aggregate substructure
- Sand ballast (approximately 2 4 cm)
- 7. Local land

# MOUNTING TO CONCRETE FOUNDATION

#### Installation description

- 1. ZANO product
- 2. Quick-attachment / quickattachment or chemical anchor
- 3. Concrete foundation of C16/20 class (top surface of concrete 10 cm below paying surface)
- 4. Local land